

S25FL1-K SPI Power-Up Timing and Reset

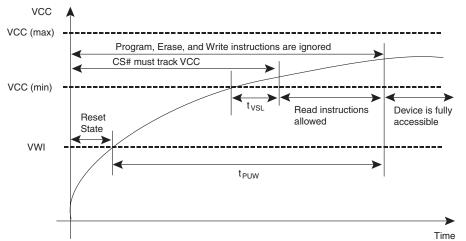
AN99199 discusses the considerations for ensuring strict adherence to Power-Up Timing and Voltage Levels specified in the data sheet for Cypress S25FL1-K SPI Multi-I/O Flash Memory family devices.

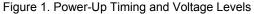
1 Introduction

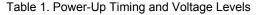
The S25FL1-K Serial Peripheral Interface (SPI) Multi-I/O Flash Memory family requires strict adherence to Power-Up Timing and Voltage Levels specified in the data sheet.

2 Power-On (Cold) Reset

S25FL1-K devices execute a Power-On Reset (POR) process until a time delay of t_{PUW} has elapsed after the moment that V_{CC} rises above the VWI threshold as shown in Figure 1. The device must not be selected until after t_{VSL} since Chip Select (CS#) must to go high with V_{CC} , i.e. no commands may be sent to the device until the end of t_{VSL} . Program, Erase, and Write instructions will be ignored until after t_{PUW} . Power-Up Timing and Voltage Level parameters are shown in Table 1. CS# should not be held low during the POR.







Parameter	Symbol	Spec		Unit
Farameter		Min	Max	Unit
V _{CC} (min) to CS# Low	t _{VSL}	10		μs
Power-Up to Write — Time Delay Before Write Command	t _{PUW}		10	ms
Write Inhibit Threshold Voltage	V _{WI}	2.4		V
Power-Down Time	t _{PD}	10.0		μs
V _{CC} Power-Down Reset Threshold Voltage	V _{CC} Low	1.0		V

Note:

1. These parameters are characterized only.



3 Software Reset Command

After a Power-On (Cold) Reset or Power-Down and Voltage Drop, issuing the Software Reset command is recommended as a best practice. The Software controlled Reset command restores the device to its initial power up state by reloading volatile registers from non-volatile default values.

A Software Reset is initiated by the Software Reset Enable command (66h) followed by the Software Reset command (99h) and then executed when CS# is brought high after t_{RCH} time at the end of the Software Reset instruction and requires an additional t_{RST} time before executing the next Instruction after the Software Reset as shown in Figure 2 and Table 2.

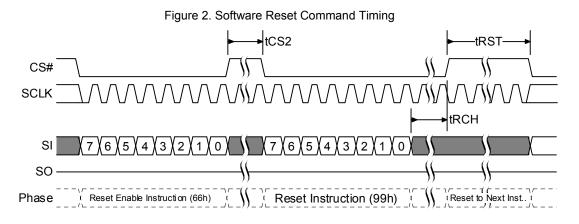


Table 2. Software Reset Timing

Parameter	Symbol	Spec		Unit
		Min	Max	Unit
End of Reset Instruction to CE# High	t _{RCH}	40		ns
CE# High to Next Instruction after Reset	t _{RST}	1.5		μs

If a Software Reset is initiated during a Erase, Program or Register write operation, the data in that Sector, Page, or Register is unknown, and the operation needs to be initiated again.

When the device is in Deep Power Down mode, the software reset commands are ignored and have no effect. To reset the device send the Release Power down command (ABh) and after the time duration of CS# High to Standby Mode without Electronic Signature Read t_{RES1} , the device will resume normal operation and the Software reset commands will be accepted.

4 Summary

The Power-Up Timing and Voltage Levels specified in the S25FL1-K device family data sheet should be strictly adhered to during the Power-On Reset (POR) process, and, in particular, Chip Select CS# should not be held low during the POR. Furthermore, issuing the Software Reset command after the Power-On (Cold) Reset or Power-Down and Voltage Drop is recommended as a best practice.



Document History Page

Document Title: AN99199 - S25FL1-K SPI Power-Up Timing and Reset Document Number: 001-99199				
Rev.	ECN No.	Orig. of Change	Submission Date	Description of Change
**	-	-	09/04/2014	Initial version
*A	4929456	MSWI	09/22/2015	Updated in Cypress template
*B	5866800	AESATMP8	08/29/2017	Updated logo and Copyright.



Worldwide Sales and Design Support

Cypress maintains a worldwide network of offices, solution centers, manufacturer's representatives, and distributors. To find the office closest to you, visit us at Cypress Locations.

Products

ARM [®] Cortex [®] Microcontrollers	cypress.com/arm
Automotive	cypress.com/automotive
Clocks & Buffers	cypress.com/clocks
Interface	cypress.com/interface
Internet of Things	cypress.com/iot
Memory	cypress.com/memory
Microcontrollers	cypress.com/mcu
PSoC	cypress.com/psoc
Power Management ICs	cypress.com/pmic
Touch Sensing	cypress.com/touch
USB Controllers	cypress.com/usb
Wireless Connectivity	cypress.com/wireless

PSoC[®] Solutions

PSoC 1 | PSoC 3 | PSoC 4 | PSoC 5LP | PSoC 6

Cypress Developer Community

Forums | WICED IOT Forums | Projects | Video | Blogs | Training | Components

Technical Support

cypress.com/support

All other trademarks or registered trademarks referenced herein are the property of their respective owners.



Cypress Semiconductor 198 Champion Court San Jose, CA 95134-1709

© Cypress Semiconductor Corporation, 2014-2017. This document is the property of Cypress Semiconductor Corporation and its subsidiaries, including Spansion LLC ("Cypress"). This document, including any software or firmware included or referenced in this document ("Software"), is owned by Cypress under the intellectual property laws and treaties of the United States and other countries worldwide. Cypress reserves all rights under such laws and treaties and does not, except as specifically stated in this paragraph, grant any license under its patents, copyrights, trademarks, or other intellectual property rights. If the Software is not accompanied by a license agreement and you do not otherwise have a written agreement with Cypress governing the use of the Software, then Cypress hereby grants you a personal, non-exclusive, nontransferable license (without the right to sublicense) (1s) under its copyright rights in the Software (a) for Software provided in source code form, to modify and reproduce the Software solely for use with Cypress hardware products, only internally within your organization, and (b) to distribute the Software in binary code form externally to end users (either directly or indirectly through resellers and distributors), solely for use on Cypress hardware product units, and (2) under those claims of Cypress's patents that are infringed by the Software (as provided by Cypress, unmodified) to make, use, distribute, and import the Software solely for use with Cypress hardware products. Any other use, reproduction, modification, translation, or compilation of the Software is prohibited.

TO THE EXTENT PERMITTED BY APPLICABLE LAW, CYPRESS MAKES NO WARRANTY OF ANY KIND, EXPRESS OR IMPLIED, WITH REGARD TO THIS DOCUMENT OR ANY SOFTWARE OR ACCOMPANYING HARDWARE, INCLUDING, BUT NOT LIMITED TO, THE IMPLIED WARRANTIES OF MERCHANTABILITY AND FITNESS FOR A PARTICULAR PURPOSE. To the extent permitted by applicable law, Cypress reserves the right to make changes to this document without further notice. Cypress does not assume any liability arising out of the application or use of any product or circuit described in this document. Any information provided in this document, including any sample design information or programming code, is provided only for reference purposes. It is the responsibility of the user of this document to properly design, program, and test the functionality and safety of any application made of this information and any resulting product. Cypress products are not designed, intended, or authorized for use as critical components in systems designed or intended for the operation of weapons, weapons systems, nuclear installations, life-support devices or systems, other medical devices or system could cause personal injury, death, or property damage ("Unintended Uses"). A critical component is any component of a device or system whose failure to perform can be reasonably expected to cause the failure of the device or system, or to affect its safety or effectiveness. Cypress is not liable, in whole or in part, and you shall and hereby do release Cypress from any claim, damage, or other liability arising from or related to all Unintended Uses of Cypress products. You shall indemnify and hold Cypress harmless from and against all claims, costs, damages, and other liabilities, including claims for personal injury or death, arising from or related to any Unintended Uses of Cypress products.

Cypress, the Cypress logo, Spansion, the Spansion logo, and combinations thereof, WICED, PSoC, CapSense, EZ-USB, F-RAM, and Traveo are trademarks or registered trademarks of Cypress in the United States and other countries. For a more complete list of Cypress trademarks, visit cypress.com. Other names and brands may be claimed as property of their respective owners.